Thin type thermocouple temperature transducer

Model TH-2C, 5C





■ Input Specification

Thermocouple (JIS C1602-1995)

Code	Sensor	Input	No.Y Limit of specifications
J0	J	0 to 1000°C	-50 to 1000°C
JY		Other than the above	Span:200 to 1050°C
K2	К	-50 to 200°C	-50 to 1200°C Span:200 to 1250°C
K3		0 to 200°C	
K4		-50 to 1200°C	
K5		0 to 1200°C	
KY		Other than the above	
R0	R	0 to 1700°C	0 to 1700°C Span:400 to 1700°C
RY		Other than the above	
T0	Т	-50 to 350°C	-50 to 350°C Span:200 to 400°C
T1		0 to 350°C	
TY		Other than the above	
S0	S	0 to 1700°C	0 to 1700°C Span:500 to 1700°C
SY		Other than the above	

Allowable input value:-50 to 150% F.S

■ Output Specification

Code	Output	Load resistance	
0	0 to 5V DC	More than 2KΩ	
1	1 to 5V DC		
2	0 to 10V DC	More than 4ΚΩ Negative output:more than 10kΩ Less than 550Ω	
3	-10 to 10V DC		
Α	4 to 20mA DC		
Υ	Other than the above		

For code No.Y limit of specifications Voltage output:-10 to 10V DC Minimum span:1 to 20V Current output:0 to 20mA DC Minimum span:1 to 20mA

General Specifications

Base accuracy: ±0.2% F.S (at 25±2°C)

Load resistance variation: ±0.06% F.S Power supply variation: ±0.06% F.S Temperature characteristic: ±0.02% F.S/°C

Accuracy of cold junction compensation: ±1°C (10 to 30°C)

#2°C (Other than 10 to 30°C)

Response time: 200msec TYP (0 \rightarrow 90%)

Disconnection detection: Upside (135 \pm 15%F.S)

Front adjustments: More than \pm 5%F.S (zero, span)

Insulation resistance: Between the input and output/power supply

More than 100MΩ at 500V DC

Dielectric strength: Between the input and output/power supply

For 1 min. at 1500V AC Power supply voltage: 100 to 240V AC ±10% 24V DC ±10%

Consuming current: Less than 20mA (at 100V AC)

Less than 50mA (at 24V DC)

Operating ambient temperature : -5 to 50°C

Operating ambient humidity: Less than 90%RH (No-condensing)

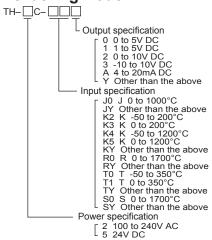
Storage temperature: Within -10 to +70°C
Storage humidity: Less than 60%RH (No-condensing)

Case material : Black PC 94V-2 Weight : Approx. 80g

■ Features

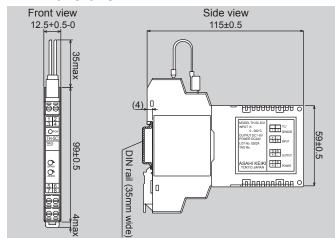
- AC power supply 100 to 240V AC
- DIN rail mounting
- · Input/Output/Power supply isolated

■ Ordering Code

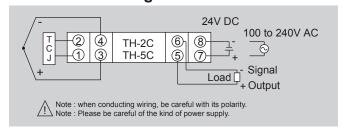


Example: TH-5 C- K32

Dimensions



■ Connection Diagram



■ Block Diagram

